Cigna Medical and Pediatric Dental Plan Rate Sheet

Medical and Pediatric Dental rates applicable for insurance policies with effective dates between January 1, 2017 and December 31, 2017.

How to Determine Your Medical Plan Premium (Rate)

- 1. In the Medical Rating Area Table, find the county you reside in and the corresponding rating area.
- 2. Find the page that identifies your rating area in the top right corner.
- 3. In the first column of that page, find the age of the policyholder.
- 4. Find the column which identifies the plan you are interested in. That number is the monthly premium for non- tobacco users.
- 5. If there is more than one family member, locate the premium for their age(s), and then add all the premiums together.
- 6. If there are more than three children under the age of 21, see Medical Plan Rating Rules.
- 7. If there are adults age 18 and older that use tobacco, see Medical Plan Rating Rules to calculate the tobacco use rate adjustment.

Medical Plan Rating Rules

- 1. Medical rates apply to a maximum of 3 children under the age of 21.
- 2. **Tobacco Use Rate Adjustment** (Applicable for customers age 18 and older.) For all plans, applicants who currently use or have used tobacco, except those used for religious or ceremonial purposes, an average of four times per week within the past 6 months will be assigned a 25% rate increase.

* Note that other rating rules (e.g. maximum dependent age, allowable relationships) vary by state. See State Eligibility Requirements located on the left rail of the Arizona page on Cigna.com.

Medical Rating Area Table

County Name	Rating Area
Apache	Rating Area # 1
Cochise	Rating Area # 7
Coconino	Rating Area # 1
Gila	Rating Area # 5
Graham	Rating Area # 7
Greenlee	Rating Area # 7
La Paz	Rating Area # 3
Maricopa	Rating Area # 4
Mohave	Rating Area # 1
Navajo	Rating Area # 1
Pima	Rating Area # 6
Pinal	Rating Area # 5
Santa Cruz	Rating Area # 6
Yavapai	Rating Area # 2
Yuma	Rating Area # 3

How to Determine Your Dental Plan Premium (Rate)

- 1. Medical plan rate does not include the Pediatric Dental premium.
- 2. In the Pediatric Dental Rate Area Table, find the area you reside and the corresponding monthly rate. That number is the monthly premium for one child or young adult.
- 3. Add rates below for each child and young adult up to age 19 for plans not sold on the Health Insurance Marketplace.
- 4. If there are more than three children under the age of 19, see Pediatric Dental Plan Rating Rules.

Pediatric Dental Plan Rating Rules – for off-marketplace plans only

- 1. Pediatric Dental rates apply to a maximum of 3 children under the age of 19.
- 2. Only children and young adults up to age 18 as of the policy effective date will receive and pay a premium for Pediatric Dental Essential Health Benefits.
- 3. Max Rating Rule for Pediatric Dental: The 3 child maximum rating rule will apply to the Pediatric Dental plans. The 3 oldest children under age 19 eligible for pediatric dental benefits will receive a dental rate.

Additional plans are available statewide and can be purchased on the Health Insurance Marketplace.

Pediatric Dental Rating Area Table

Rating Area	Monthly Rate
Area 1	\$25
Area 2	\$25
Area 3	\$25
Area 4	\$31
Area 5	\$28
Area 6	\$24
Area 7	\$24

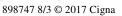
Cigna Health and Life Insurance Company

Arizona:Rating Area 1

RATE SHEET

Monthly rates for insurance policies with effective dates of January 1, 2017 through December 31, 2017

	Cigna Access
AGE	6000
0-20 21	<u>\$237</u> \$372
21	\$372
	\$372
23 24	\$372
	<u>\$372</u> \$374
25 26	
26 27	\$381
27	\$390
28	\$405
29	\$417
30	\$423
31	\$432
32	\$441
33	\$446
34	\$452
35	\$455
36	\$458
37	\$461
38	\$464
39	\$470
40	\$476
41	\$485
42	\$493
43	\$505
44	\$520
45	\$538
46	\$559
47	\$582
48	\$609
49	\$635
50	\$665
51	\$695
52	\$727
53	\$760
54	\$795
55	\$831
56	\$869
57	\$908
58	\$949
59	\$969
60	\$1,011
61	\$1,047
62	\$1,070
63	\$1,099
64	\$1,117
65+	\$1,117
	Ψ.,






Cigna Health and Life Insurance Company

Arizona:Rating Area 2

RATE SHEET

Monthly rates for insurance policies with effective dates of January 1, 2017 through December 31, 2017

	Cigna Access
AGE	6000
0-20 21	<u>\$239</u> \$377
21	\$377
22 23	\$377
23 24	\$377
25	\$378
25 26	\$386
27	\$395
28	<u>\$395</u> \$409
29	<u> </u>
30	<u>\$428</u>
31	\$437
32	<u> </u>
33	<u> </u>
34	<u>\$457</u>
35	<u>\$460</u>
36	<u>\$463</u>
37	\$466
38	<u>\$469</u>
39	\$475
40	\$481
41	\$490
42	\$499
43	\$511
44	\$526
45	\$544
46	\$565
47	\$589
48	\$616
49	\$643
50	\$673
51	\$703
52	\$735
53	\$768
54	\$804
55	\$840
56	\$879
57	\$918
58	\$960
59	\$980
60	\$1,022
61	\$1,058
62	\$1,082
63	\$1,112
64	\$1,130
65+	\$1,130






Cigna Health and Life Insurance Company

Arizona:Rating Area 3

RATE SHEET

Monthly rates for insurance policies with effective dates of January 1, 2017 through December 31, 2017

	Cigna Access
AGE	6000
0-20	\$238
21	\$375
22	\$375
23	\$375
24	\$375
25	\$376
26	\$384
27	\$392
28	\$407
29	\$419
30	\$425
31	\$434
32	\$443
33	\$449
34	\$455
35	\$458
36	\$461
37	\$464
38	\$467
39	\$473
40	\$479
41	\$488
42	\$496
43	\$508
44	\$523
45	\$541
46	\$562
47	\$585
48	\$612
49	\$639
50	\$669
51	\$698
52	\$731
53	\$764
54	\$800
55	\$835
56	\$874
57 50	\$913
58	\$954
59 60	\$975
60 61	\$1,016
61 62	\$1,052
62 63	\$1,076
03 64	\$1,106 \$1,124
64 65+	\$1,124 \$1,124
+60	





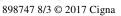
Cigna Health and Life Insurance Company

Arizona:Rating Area 4

RATE SHEET

Monthly rates for insurance policies with effective dates of January 1, 2017 through December 31, 2017

	Cigna Access
ACE	6000
AGE	
0-20	\$185
21	\$291
22	\$291
23 24	\$291
	\$291
25 26	\$292
	\$298
27	\$305
28	\$316
29	\$326
30	\$330
31	\$337
32	\$344
33	\$349
34	\$353
35	\$356
36	\$358
37	\$360
38	\$363
39	\$367
40	\$372
41	\$379
42	\$385
43	\$395
44	\$406
45	\$420
46	\$436
47	\$455
48	\$476
49	\$496
50	\$520
51	\$543
52	\$568
53	\$594
54	\$621
55	\$649
56	\$679
57	\$709
58	\$741
59	\$757
60	\$790
61	\$818
61 62	\$836
63	\$859
64	\$873
64 65+	\$873
00+	ψ070






Cigna Health and Life Insurance Company

Arizona:Rating Area 5

RATE SHEET

Monthly rates for insurance policies with effective dates of January 1, 2017 through December 31, 2017

	Cigna Access
ACE	6000
AGE	
0-20	\$184
21	\$290
22	\$290
23 24	\$290
	\$290
25 26	\$291 \$207
	\$297
27	\$304
28	\$315
29 20	\$325 \$329
30 21	\$329
31 32	\$336
32 33	
	<u>\$348</u> \$352
34 35	
	\$354
36 27	\$357
37	\$359
38	\$361
39	\$366
40	\$371
41	\$378
42	\$384
43	\$394
44	\$405
45	\$419
46	\$435
47	\$453
48	\$474
49	\$495
50	\$518
51	\$541
52	\$566
53	\$592
54	\$619
55	\$647
56	\$677
57	\$707
58	\$739
59	\$755
60	\$787
61 62	\$815
62	\$833
63	\$856
64 65+	\$870
65+	\$870





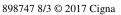
Cigna Health and Life Insurance Company

Arizona:Rating Area 6

RATE SHEET

Monthly rates for insurance policies with effective dates of January 1, 2017 through December 31, 2017

	Cigna Access
AGE	6000
0-20	\$148
0-20 21	<u>\$148</u> \$233
22	<u>\$233</u>
23	<u>\$233</u>
23 24	<u>\$233</u>
25	<u>\$235</u>
26	\$238
27	<u>\$230</u> \$244
28	\$253
29	\$260
30	\$264
31	\$270
32	\$275
33	\$279
34	\$283
35	\$284
36	\$286
37	\$288
38	\$290
39	\$294
40	\$297
41	\$303
42	\$308
43	\$316
44	\$325
45	\$336
46	\$349
47	\$364
48	\$381
49	\$397
50	\$416
51	\$434
52	\$454
53	\$475
54	\$497
55	\$519
56	\$543
57	\$567
58	\$593
59	\$606
60	\$632
61 62	\$654
62	\$669
63	\$687
64 65+	\$698
65+	\$698




Cigna Health and Life Insurance Company

Arizona:Rating Area 7

RATE SHEET

Monthly rates for insurance policies with effective dates of January 1, 2017 through December 31, 2017

	Cigna Access
AGE	6000
0-20 21	<u>\$173</u> \$273
21	<u>\$273</u> \$273
22 23	<u>\$273</u> \$273
23 24	<u>\$273</u>
25	\$274
25 26	\$280
20 27	\$286
27 28	<u>\$200</u> \$297
20 29	\$306
29 30	\$310
31	\$316
32	\$323
33	\$327
33 34	\$331
34 35	\$334
36	<u> </u>
30 37	\$338
37 38	<u> </u>
	<u> </u>
39 40	
40	\$349
41	\$355
42	\$362
43	\$371
44	\$381
45	\$394
46	\$410
47	\$427
48	\$446
49	\$466
50	\$488
51	\$509
52	\$533
53	\$557
54	\$583
55	\$609
56	\$637
57	\$665
58	\$696
59	\$711
60	\$741
61	\$767
62	\$784
63	\$806
64	\$819
65+	\$819





Cigna Health and Life Insurance Company

RATE SHEET

Monthly rates for insurance policies with effective dates of January 1, 2017 through December 31, 2017

Together, all the way."



All Cigna products and services are provided exclusively by or through operating subsidiaries of Cigna Corporation, including Cigna Health and Life Insurance Company (CHLIC), Cigna HealthCare of Arizona, Inc. and Cigna HealthCare of Texas, Inc. In Arizona, HMO plans are offered by Cigna HealthCare of Arizona, Inc. In Texas, HMO plans are offered by Cigna HealthCare of Texas, Inc. All other individual medical plans are insured by CHLIC. Cigna marks are owned by Cigna Intellectual Property, Inc.

Arizona