

PR%F Alliance

Building an Alliance: Preventing Prenatal Alcohol

Shauna Feine, Senior Training Coordinator shauna.feine@proofalliance.org



PR%F Alliance

Our <u>mission</u> is to eliminate disability caused by alcohol consumption during pregnancy & to improve the quality of life for those living with fetal alcohol spectrum disorders.

Our <u>vision</u> is a world in which women do not drink alcohol during pregnancy & people living with fetal alcohol spectrum disorders are identified, supported, & valued.

What is FASD?

Fetal Alcohol Spectrum Disorder

- Condition caused by prenatal alcohol exposure that includes a wide range of potential birth defects.
- Each person on the fetal alcohol spectrum is unique
- Permanent disability however FASD is 100% preventable
- Effects are lifelong and irreversible



Prevalence Study



Research shows as many as 1 in 20 children in the U.S. have an FASD.



Factors of Severity

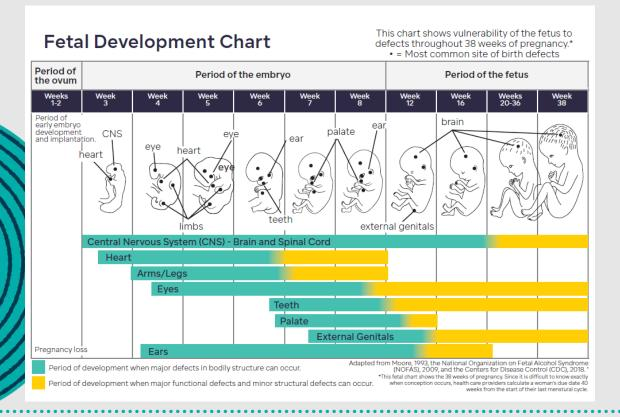
Factors that impact fetal vulnerability:

- Dosage/BAC
- Resiliency of the fetus
- Mother's health, age, etc.
- Genetics
- Other substance exposure
- Timing of the exposure

Remember:

- PAE does not always result in an FASD
- FASD is not generational
- Manifestations are unique in each individual

Fetus Developmental Timeline



© Proof Alliance 2018 6

Effects of Alcohol during Pregnancy

 Pregnant person drinks alcohol



 Alcohol enters the placenta & passes from maternal blood supply to fetal blood supply



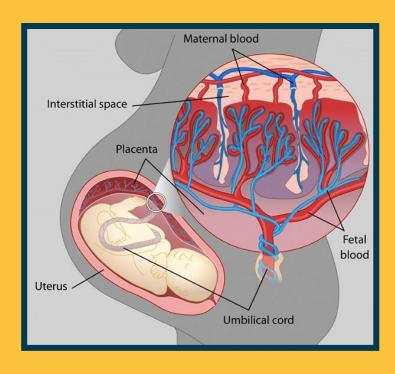
 Fetus excretes alcohol into the amniotic fluid



Fetus swallows amniotic fluid



Alcohol is perpetually reabsorbed by the fetus



© Proof Alliance 2018 7





I wish my tolerance for my children would increase as much as my tolerance for wine.

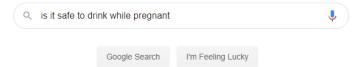
som**ee**cards







Google



Where are you getting your medical advice from?

Abstaining completely from alcohol during pregnancy - from conception through birth - is recommended by all major medical groups, including:

- Centers for Disease Control and Prevention (CDC)
- U.S. Surgeon General
- American Academy of Pediatrics
- American College of Obstetricians and Gynecologists (ACOG)
- National Institutes of Health
- World Health Organization



In the United States,

11.5% of women drank alcohol during pregnancy and 4% engaged in binge drinking.



According to IOM, out of opioids, cocaine, methamphetamines, marijuana and alcohol, alcohol causes the most serious effects on a developing fetus

Impact of Prenatal Exposure

				The state of the s				
		Alcohol	Tobacco	Opioids	Meth	Cocaine	Marijuana	1 10
	Growth Deficiency	X	X	X	X	X	X	100
	Behavioral Problems	X	X	X	X	X	X	100
200	Cognitive Problems	X	X	Χ	X	X	X	1 1 13
	Motor Deficits	X	X		X			1 24 40
- 1	Developmental Delays	X	X			X		W4/3
-	Facial Anomalies	X	X					
-	Physical Defects	X	X	X	X	X		

Effects of alcohol during pregnancy

Decades of research have shown:

- Even low levels of alcohol can affect the fetus
- The risk increases with more alcohol
- The healthiest and safest choice is to avoid drinking any alcohol during pregnancy.



9 Proof Alliance 2018 14

Facial features

It's a common myth that all people with an FASD have a specific set of facial features.

 The fact is <u>only 10-15%</u> of people with FASD have these facial features.

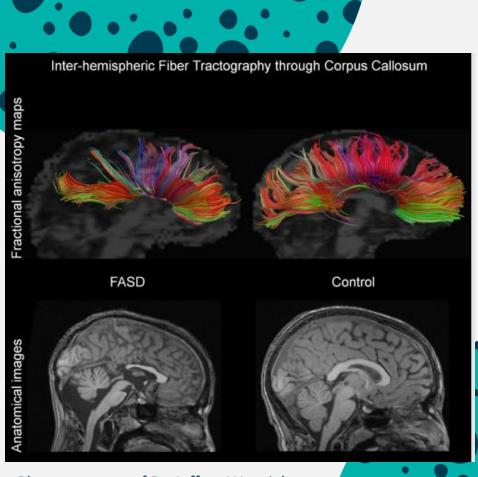








© Proof Alliance 2018 15



Behaviors associated with FASD can be challenging & try the patience of the most experienced, dedicated professionals & caregivers.

Photo courtesy of Dr. Jeffery Wozniak, University of Minnesota, 2019

Common Symptoms



- Impairment in memory & attention span
- Poor judgment & impulsive
- Easily influenced by others
- Difficulty generalizing knowledge
- Difficulty understanding abstract concepts
- Difficulty understanding cause-&effect relationships
- May struggle with transitions
- Verbal receptive language is more impaired than verbal expressive language

Proof Alliance 2018 17

Developmental Skills: Case Example

Physical maturity — 18 years old Comprehension 6 years Emotional maturity — 6 years Social Skills 7 years 16 years Reading level •



Remember these three things:

You are now empowered with the information to help prevent a child from having a life-long and irreversible disability. That's huge! Remember,

- Safer alcohol choices and planned pregnancies both help prevent FASD
- FASD is a brain-based, permanent disability with wide-ranging effects that impacts 1 in 20 children in the U.S.
- During pregnancy, there is no known safe amount of alcohol, no safe type of alcohol, and no safe time to drink alcohol

Proof Alliance Resources

- Public awareness & prevention
- Community grants & partners
- Family engagement & support
- Diagnostic clinic & screening
- Youth & young adult program
- Public policy work
- Professional education
- Proof Alliance website resources





PR%F Alliance

Website: www.ProofAlliance.org

Email: info@ProofAlliance.org

Phone: 651.917.2370

Address: 1876 Minnehaha Ave W.

St. Paul, MN 55104

- American Academy of Pediatrics. AAP Says No Amount of Alcohol Should Be Considered Safe During Pregnancy. https://www.aap.org/en-us/about-the-aap/aap-press-room/Pages/AAP-Says-No-Amount-of-Alcohol-Should-be-Considered-Safe-During-Pregnancy.aspx
- American Academy of Pediatrics. Frequently Asked Questions. https://www.aap.org/en-us/advocacy-and-policy/aap-health-initiatives/fetal-alcohol-spectrum-disorders-toolkit/Pages/Frequently-Asked-Questions.aspx#ques24
- Astley Hemingway SJ, Bledsoe JM, Davies JK, Brooks A, Jirikowic T, Olson EM, Thorne JC. Advances in Pediatric Research1Hemingway et al. 2019 | 5:23Twin study confirms
 virtually identical prenatal alcohol exposures can lead to markedly different fetal alcohol spectrum disorder outcomes- fetal genetics influences fetal vulnerability. Advances in
 Pediatric Research. 2019;5(23).
- Burd L, Blair J, Dropps K. Prenatal alcohol exposure, blood alcohol concentrations and alcohol elimination rates for the mother, fetus and newborn. Journal of Perinatology. 2012;32(9):652-659.
- Canada FASD Research Network. Basic information. https://canfasd.ca/topics/basic-information/
- Carmichael Olson H, Montague RA. An innovative look at early intervention for children affected by prenatal alcohol exposure. In: Adubato SA, Cohen DE, eds. Prenatal Alcohol Use and FASD: Diagnosis, Assessment and New Directions in Research and Multimodal Treatment. Bentham Books; 2011.
- · Centers for Disease Control and Prevention (CDC). Alcohol and public health: Excessive drinking. https://www.cdc.gov/alcohol/data-stats.htm
- Centers for Disease Control and Prevention (CDC). Basics about FASDs. https://www.cdc.gov/ncbddd/fasd/facts.html
- Centers for Disease Control and Prevention (CDC). Fact sheets: Binge drinking. https://www.cdc.gov/alcohol/fact-sheets/binge-drinking.htm
- Centers for Disease Control and Prevention (CDC). Key findings: Neurobehavioral disorder associated with prenatal alcohol exposure. https://www.cdc.gov/ncbddd/fasd/features/neurobehavioral-disorder-alcohol.html
- Centers for Disease Control and Prevention (CDC). Unintended pregnancy. https://www.cdc.gov/reproductivehealth/contraception/unintendedpregnancy/index.htm
- Centers for Disease Control and Prevention, Birth Control Methods, https://www.cdc.gov/reproductivehealth/contraception/index.htm
- Centers for Disease Control and Prevention. Breastfeeding: Alcohol. https://www.cdc.gov/breastfeeding/breastfeeding-special-circumstances/vaccinations-medications-drugs/alcohol.html
- Centers for Disease Control and Prevention. Contraception. https://www.cdc.gov/reproductivehealth/contraception/index.htm
- Centers for Disease Control and Prevention. Data and statistics on autism spectrum disorder. https://www.cdc.gov/ncbddd/autism/data.html
- Centers for Disease Control and Prevention. FASD Brochure: Final. https://www.cdc.gov/ncbddd/fasd/documents/fasdbrochure_final.pdf
- · Centers for Disease Control and Prevention. Fetal Alcohol Spectrum Disorders (FASDs). https://www.cdc.gov/ncbddd/fasd/alcohol-use.html
- Centers for Disease Control and Prevention. Folic Acid Helps Prevent Some Birth Defects. https://www.cdc.gov/features/folicacidbenefits/index.html
- Centers for Disease Control and Prevention. Notice to Readers: Surgeon General's Advisory on Alcohol Use in Pregnancy. https://www.cdc.gov/mmwr/preview/mmwrhtml/mm5409a6.htm
- Centers for Disease Control and Prevention. Planning for Pregnancy. https://www.cdc.gov/preconception/planning.html
- Chang RC, Wang H, Bedi Y, Golding MC. Preconception paternal alcohol exposure exerts sex-specific effects on offspring growth and long-term metabolic programming. Epigenetics Chromatin. 2019;12(1):9.
- Condorelli RA, Calogero AE, Vicari E, La Vignera S. Chronic consumption of alcohol and sperm parameters: our experience and the main evidences. Andrologia. 2015;47(4):368-379.
- DD Amendah, SD Grosse, J. Bertrand, Medical expenditures of children in the United States with fetal alcohol syndrome. Neurotoxicol Teratol. 2011;33(2):322-4.
- Denny CH, Acero CS, Naimi TS, Kim SY. Consumption of Alcohol Beverages and Binge Drinking Among Pregnant Women Aged 18–44 Years United States, 2015–2017. MMWR Morb Mortal Wkly Rep 2019;68:365–368.

- Duke University, How does alcohol get to the fetus, https://sites.duke.edu/apep/module-5-alcohol-and-babies/content-how-does-alcohol-get-to-the-fetus/
- Duke University. Understanding FASD: Low self-esteem. https://sites.duke.edu/fasd/chapter-6-the-fasd-student-and-behavioral-issues/low-self-esteem/
- Feldman HS, et al. Prenatal Alcohol Exposure Patterns and Alcohol-Related Birth Defects and Growth Deficiencies: A Prospective Study. Alcohol Clin Exp Res. 2012;36(4):670-676.
- Fitzpatrick JP, Pestell CF. Neuropsychological Aspects of Prevention and Intervention for Fetal Alcohol Spectrum Disorders in Australia. Journal of Pediatric Neuropsychology. 2017;3(1):38-52.
- Flak AL, Su S, Bertrand J, Denny CH, Kesmodel US, Cogswell ME. The association of mild, moderate, and binge prenatal alcohol exposure and child neuropsychological outcomes: A Meta-analysis. Alcohol Clin Exp Res. 2014;38(1):214-26.
- Flak et al. The association of mild, moderate, and binge prenatal alcohol exposure and child neuropsychological outcomes: A meta-analysis. Alcoholism: Clinical and Experimental Research. 2014;38(1):214-26.
- Flannigan K, Pei J, Rasmussen C, Potts S, O'Riordan T. A Unique Response to Offenders with Fetal Alcohol Spectrum Disorder: Perceptions of the Alexis FASD Justice Program. Canadian Journal of Criminology & Criminal Justice. 2018;60(1):1-33.
- Girault V, et al. Prenatal Alcohol Exposure Impairs Autophagy in Neonatal Brain Cortical Microvessels. Cell Death & Disease. 2017; 8(e2610).
- Glass L, Mattson SN. Fetal Alcohol Spectrum Disorders: A Case Study. J Pediatr Neuropsychology. 2017;3(2):114-135.
- Glass L, Moore EM, Akshoomoff N, Jones KL, Riley EP, Mattson SN. Academic difficulties in children with prenatal alcohol exposure: Presence, profile, and neural correlates. Alcoholism: Clinical and Experimental Research. 2017;41(5):1024-1034.
- Greenmyer JR et al. A multicounty updated assessment of the economic impact of fetal alcohol spectrum disorder: Costs for children and adults. Journal of Addiction Medicine. 2018;12(6):466-473.
- Gross AC, Deling LA, Wozniak JR, Boys CJ. Objective measures of executive functioning are highly discrepant with parent-report in fetal alcohol spectrum disorders. Child Neuropsychology. 2015;21(4): 531-538.
- Hanlon-Dearman A, Chen ML, Olson HC. Understanding and managing sleep disruption in children with fetal alcohol spectrum disorder. Biochem Cell Biol. 2018 Apr;96(2):267-274.
- Hawaii Department of Health. Strategies for infants and toddlers with an FASD. http://health.hawaii.gov/fasd/files/2013/09/Strategies-for-Infants-and-Toddlers-Handout-Rev-8-11.pdf
- Healthline, Birth Defects, https://www.healthline.com/health/birth-defects
- Healthy Child Manitoba. Why do girls and women drink alcohol during pregnancy? https://www.gov.mb.ca/healthychild/fasd/whywomenandgirlsdrink.pdf
- Hendrickson et al. Cortical gyrification is abnormal in children with prenatal alcohol exposure, Neuroimaging: Clinical. 2017;15:391-400.
- Kesmodel US, Nygaard SS, Mortensen EL, et al. Are low-to-moderate average alcohol consumption and isolated episodes of binge drinking in early pregnancy associated with facial features related to fetal alcohol syndrome in 5-year-old children? Alcoholism: Clinical and Experimental Research. 2019;43:1199-1212.
- Kozanian O, Rohac D, Bavadian N, Corches A, Korzus E, Huffman K. Long-Lasting Effects of Prenatal Ethanol Exposure on Fear Learning and Development of the Amygdala. Frontiers in Behavioral Neuroscience. 2018;12:200.
- Lebel C, Roussotte F, Sowell ER. Imaging the Impact of Prenatal Alcohol Exposure on the Structure of the Developing Human Brain. Neuropsychology Rev. 2011;21:102-118.

- Lewis SM, Vydrová RR, Leuthold AC, Georgopoulos AP. Cortical miscommunication after prenatal exposure to alcohol. Experimental Brain Research. 2016;234(11):3347-3353.
- Liyanage-Zachariah V, Harding K. Genetic and epigenetic perspectives on the role of fathers in fetal alcohol spectrum disorder. https://canfasd.ca/wp-content/uploads/sites/35/2019/03/Fathers-Role-1-Issue-Paper-Final.pdf
- Lupton C, Burd L. and Harwood R. Cost of fetal alcohol spectrum disorders. American Journal of Medical Genetics. 2004;127C(671):42-50.
- Masotti P, Longstaffe S, Gammon H, Isbister J, Maxwell B, Hanlon-Dearman A. Integrating care for individuals with FASD: results from a multi-stakeholder symposium. BMC Health Services Research. 2015;15(1):1-12.
- May et al. Prevalence of Fetal Alcohol Spectrum Disorders in 4 US Communities, JAMA. 2018;319 (5):474-482.
- May PA et al. Maternal alcohol consumption producing fetal alcohol spectrum disorders (FASD): quantity, frequency, and timing of drinking. Drug and Alcohol Dependence. 2013; 133(2): 502-512.
- May PA, Gossage JP. Maternal risk factors for fetal alcohol spectrum disorders: not as simple as it might seem. Alcohol Res Health. 2011;34(1):15–26.
- MedicineNet. Medical definition of teratogen. https://www.medicinenet.com/script/main/art.asp?articlekey=11315
- Muralidharan P, Sarmah S, Feng C. Zhou, Marrs JA. Fetal Alcohol Spectrum Disorder (FASD) Associated Neural Defects: Complex Mechanisms and Potential Therapeutic Targets. Brain Sciences (2076-3425). 2013;3(2):964-991.
- Naimi TS, Lipscomb LE, Brewer RD, Gilbert BC. Binge drinking in the preconception period and the risk of unintended pregnancy: implications for women and their children. Pediatrics 2003:111:1136–41.
- North Carolina Department of Health and Human Services. 2016 North Carolina Pregnancy Risk Assessment Monitoring System Survey Results.
- National Down Syndrome Society, Down Syndrome, https://www.ndss.org/about-down-syndrome/down-syndrome/
- National Institute on Alcohol Abuse and Alcoholism. Drinking levels defined. https://www.niaaa.nih.gov/alcohol-health/overview-alcohol-consumption/moderate-binge-drinking
- National Institute on Alcohol Abuse and Alcoholism. What is a standard drink? https://www.niaaa.nih.gov/alcohol-health/overview-alcohol-consumption/what-standard-drink?fbclid=lwAR0l3vzJRCgURMSAqTzMq0KWYo9-o5_5AZIET8xlqqe8vH_OtBECPOrNxzY
- National Institute on Alcohol Abuse and Alcoholism. Women and alcohol. https://www.niaaa.nih.gov/publications/brochures-and-fact-sheets/women-and-alcohol
- National Institutes of Health, National Institute on Alcohol Abuse and Alcoholism. Fetal Alcohol Exposure. https://www.niaaa.nih.gov/alcohol-health/fetal-alcohol-exposure
- Noor S, Milligan ED. Lifelong Impacts of Moderate Prenatal Alcohol Exposure on Neuroimmune Function. Frontiers in Immunology. 2018.
- North Carolina Department of Health and Human Services. 2017 North Carolina Pregnancy Risk Assessment Monitoring System survey results.
- O'Leary CM, Bower C. Guidelines for pregnancy: What's an acceptable risk, and how is the evidence (finally) shaping up? Drug & Alcohol Review. 2012;31(2):170-183.
- Office of Women's Health, U.S. Department of Health and Human Services. Birth Control Methods. https://www.womenshealth.gov/a-z-topics/birth-control-methods
- Office on Women's Health. Staying Healthy and Safe. https://www.womenshealth.gov/pregnancy/youre-pregnant-now-what/staying-healthy-and-safe

- Pei J, Leung WSW, Jampolsky F, Alsbury B. Experiences in the Canadian criminal justice system for individuals with Fetal Alcohol Spectrum Disorders: Double jeopardy?. Canadian Journal of Criminology & Criminal Justice. 2016;58(1):56-86.
- Petrelli B, Weinberg J, Hicks GG. Effects of prenatal alcohol exposure (PAE): insights into FASD using mouse models of PAE. Biochemistry & Cell Biology. 2018;96(2):131-147.
- Popova S, et al. Comorbidity of Fetal Alcohol Spectrum Disorder: A Systematic Review and Meta-Analysis. The Lancet, 2016;387(10022):5-11.
- Popova S, Lange S, Probst C, Gmel G, and Rehm J. Estimation of National, Regional, and Global Prevalence of Alcohol Use During Pregnancy and Fetal Alcohol Syndrome: A Systematic Review and Meta-analysis. The Lancet Global Health. 2017;5(3), e290-e299.
- Rutman D. Becoming FASD Informed: Strengthening Practice and Programs Working with Women with FASD. Substance Abuse: Research & Treatment. 2016;10:13-20.
- Sanvisens A, et al. Alcohol consumption during pregnancy: Analysis of two direct metabolites of ethanol in meconium. International Journal of Molecular Sciences. 2016;17(417).
- Sawada Feldman H, Lyons Jones K, Lindsay S, et al. Prenatal Alcohol Exposure Patterns and Alcohol-Related Birth Defects and Growth Deficiencies: A Prospective Study. Alcoholism: Clinical & Experimental Research. 2012;36(4):670-676.
- Sood et al. Prenatal alcohol exposure and childhood behavior at age 6 to 7 years: I. Dose response effect. Pediatrics. 2001;108(2):e34.
- Stanley BC. FAS, FASD: Diagnosis and myths. J Popul Ther Clin Pharmacology. 2015;22(1):e106-e107.
- Stephen JM, Kodituwakku PW, Kodituwakku EL, et al. Delays in auditory processing identified in preschool children with FASD. Alcohol Clin Exp Res. 2012;36(10):1720-7.
- Subramoney S, Eastman E, Adnams C, Stein DJ, Donald KA. The Early Developmental Outcomes of Prenatal Alcohol Exposure: A Review. Frontiers in Neurology. 2018; 9(1108).
- Taggart TC, Simmons RW, Thomas JD, Riley EP. Children with Heavy Prenatal Alcohol Exposure Exhibit Atypical Gait Characteristics. Alcoholism: Clinical & Experimental Research. 2017;41(9):1648-1655.
- Terasaki LS, Schwarz JM. Impact of Prenatal and Subsequent Adult Alcohol Exposure on Pro-Inflammatory Cytokine Expression in Brain Regions Necessary for Simple Recognition Memory. Brain Sciences (2076-3425). 2017;7(10):1-16
- Treit et al. Longitudinal MRI reveals altered trajectory of brain development during childhood and adolescence in fetal alcohol spectrum disorders, Journal of Neuroscience. 2013;33(24):10098-109.
- Treit S, Zhou D, Chudley AE, et al. Relationships between Head Circumference, Brain Volume and Cognition in Children with Prenatal Alcohol Exposure. PLoS ONE. 2016;11(2):1-15.
- Tunc-Ozcan, E., et al., Hypothesis: Genetic and epigenetic risk factors interact to modulate vulnerability and resilience to FASD. Frontiers in Genetics, 2014. 5(261):1-7.
- U.S. National Library of Medicine, Genetics Home Reference. Spina bifida. https://ghr.nlm.nih.gov/condition/spina-bifida#statistics
- University of Rochester, Q&A: Understanding fetal alcohol spectrum disorders, https://www.rochester.edu/newscenter/ga-understanding-fetal-alcohol-spectrum-disorders/
- Van Heertum K, Rossi B. Alcohol and fertility: how much is too much?. Fertil Res Pract. 2017;3:10.
- Wattendorf AJ, Muenke M. Fetal alcohol spectrum disorders. Am Fam Physician. 2005;72(2):279-285.
- Westrup, S. Foetal Alcohol Spectrum Disorders: as prevalent as autism?. Educational Psychology in Practice. 2013;29(3):309-325.

- Williams JF, Smith VC. Fetal Alcohol Spectrum Disorders. Pediatrics. 2015;136(5):e1395-406.
- World Health Organization. Counting the Costs of Drinking Alcohol During Pregnancy. https://www.who.int/bulletin/volumes/95/5/17-030517/en/
- Young S, Absoud M, Blackburn C, Branney P, Colley B, Farrag E, & ... Mukherjee R. Guidelines for identification and treatment of individuals with attention deficit/ hyperactivity disorder and associated fetal alcohol spectrum disorders based upon expert consensus. BMC Psychiatry. 2016; 16(1):324.
- Zuccolo L, DeRoo LA, Wills AK, et al. Pre-conception and prenatal alcohol exposure from mothers and fathers drinking and head circumference: results from the Norwegian Mother-Child Study (MoBa) [published correction appears in Sci Rep. 2017 Apr 24;7:45877]. Sci Rep. 2016;7:39535.